

#### Welcome

The Physics of H<sub>2</sub> in space with the James Webb Space telescope Institut d'Astrophysique de Paris, 9 Novembre 2016

## Goals of the meeting

- Catch up with JWST news and developments: ERS and GO call for proposals are coming !!
- What is JWST capable of (focus on H<sub>2</sub> spectroscopy)?
- What do we need to do (models, lab) to prepare the CfP and science exploitation?
- Organize sub-working groups? Future meetings?

The Physics of H<sub>2</sub> in space with the James Webb Space telescope Institut d'Astrophysique de Paris, 9 Novembre 2016

## JWST spectroscopic capabilities

- Mission Status
- Instruments (focus on spectroscopy)

LOW R

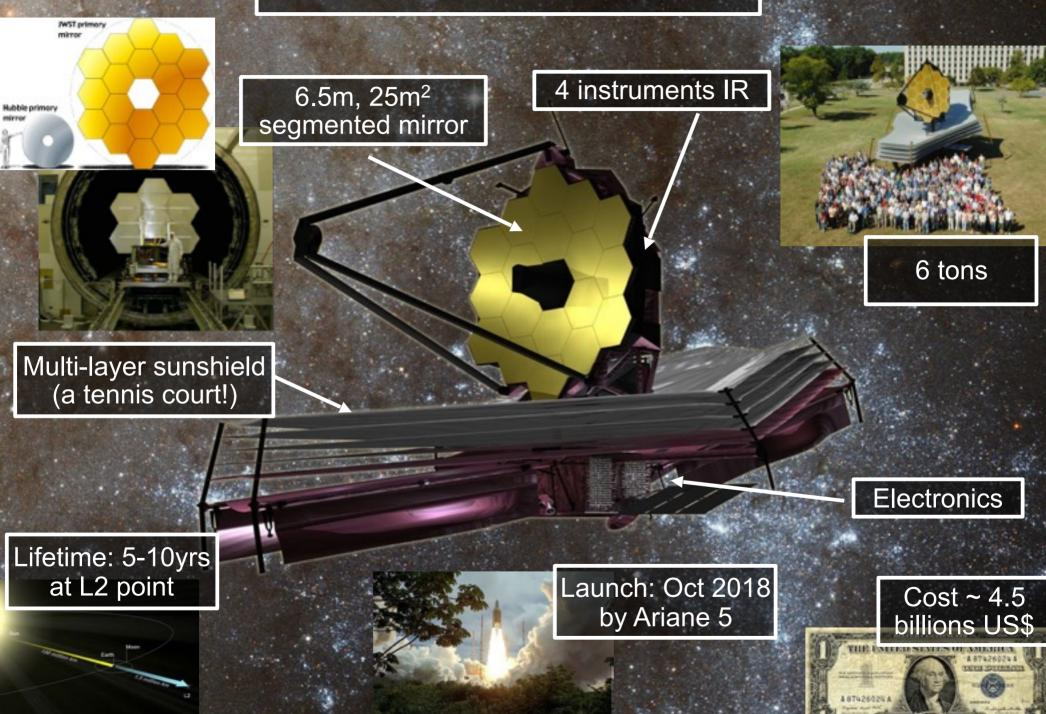
- Scientific potential for H<sub>2</sub> observations
- Timeline

Pierre Guillard

Université Pierre et Marie Curie & CNRS Institut d'Astrophysique de Paris


The Physics of H<sub>2</sub> in space with JWST IAP, November 9th 2016

#### The JWST: numbers



LOW RH

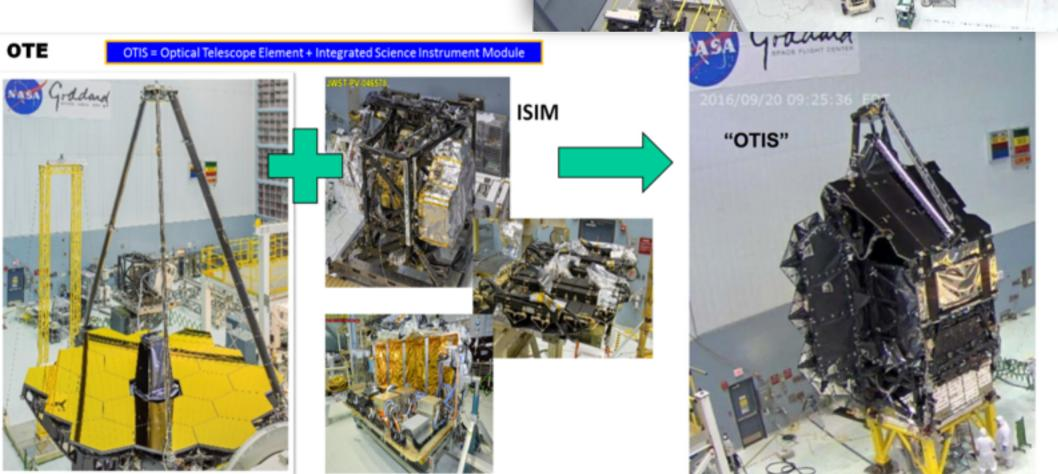
- May July 2016: optical telescope element (OTE) completed and fully assembled at GSFC.
- Mirror surfaces now remain permanently uncovered !








- OTE + ISIM = "OTIS" Aug/Sept 2016 @ GSFC
- OTIS Final Assy (Harness Rad) Sept 2016



OTIS 2017 : cryo tests @ JSC

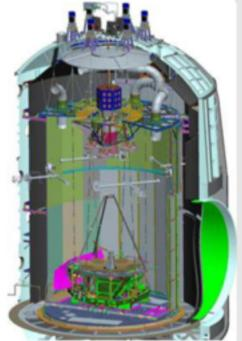


#### From NASA GSFC ISIM CV3 (above)

to

#### "SUPER SIZED" NASA JSC OTIS CV test (right)

See people for size comparison



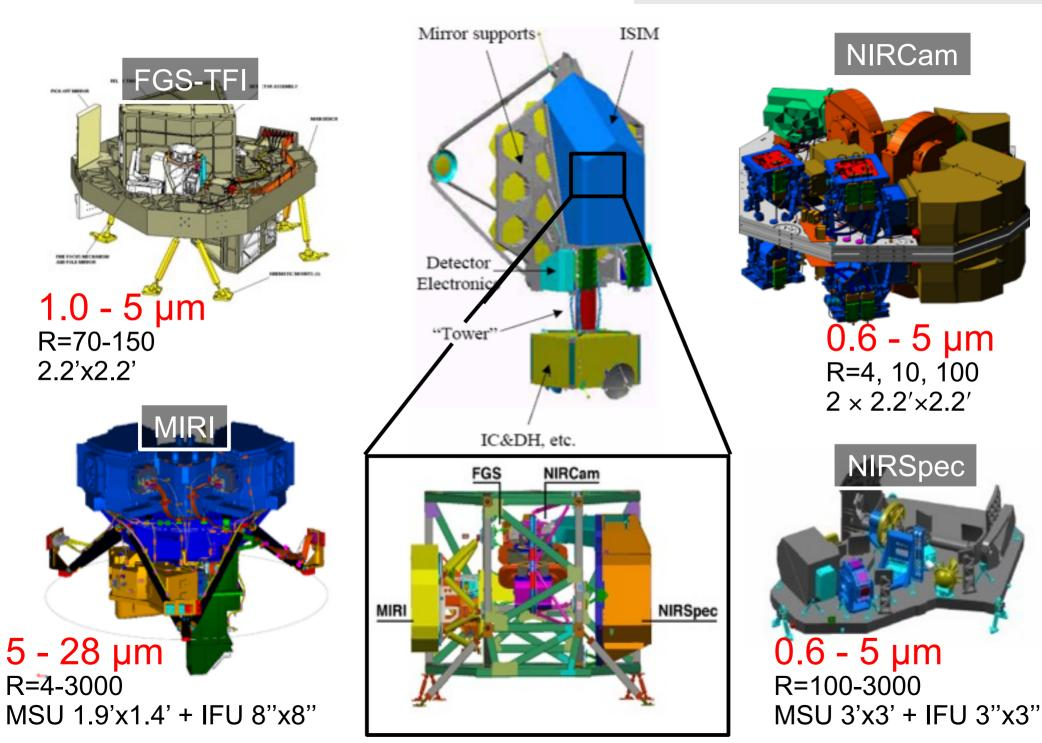




## **JWST Science Capabilities**

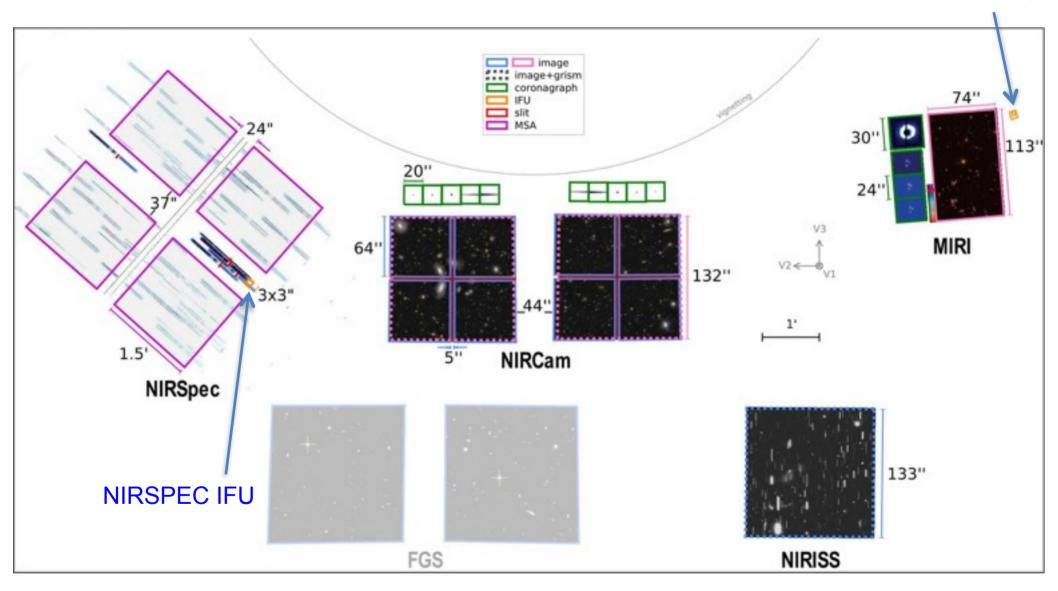
LOW RH

#### **JWST** Instruments



#### Mapping of the Focal Plane

**MIRI IFU** 



- MIRI & NIRSPEC IFUs separated by about 13.5 arcmin in the JWST plane
- Guide star will not be the same for MIRI and NIRSpec
- Relative orientation of NIRSpec and MIRI on sky is different

#### JWST Spectroscopic capabilities

Instrument	Туре	Wavelength (microns)	Spectral resolution	Field of view
NIRISS	slitless	1.0-2.5	~150	2.2' x 2.2'
NIRCam	slitless	2.4-5.0	~2000	2.2' x 2.2'
NIRSpec	MOS	0.6-5.3	100/1000/[2700]	9 square arcmin.
NIRSpec	IFU	0.6-5.3	100/1000/2700	3″ x 3″
MIRI	IFU	5.0-28.8	2000-3500	>3" x >3.9"
NIRSpec	SLIT	0.6-5.0	100/1000/2700	Single object
MIRI	SLIT	5.0-10.0	60-140	Single object
NIRSpec	Aperture	0.6-5.3	100/1000/2700	Single object
NIRISS	Aperture	0.6-2.5	700	Single object


#### JWST IFUS: PHYSICAL COVERAGE AND RESOLUTION

	NIRSpec	MIRI
FoV	3" x 3"	4" x 4" - 8" x 8"
Sampling	0.1"	0.2" - 0.6"

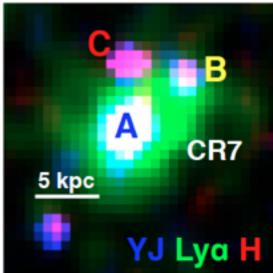
- Nearby galaxies (e.g. NGC7469 @ z= 0.016)
  - The FoV covers regions of 1-2 kpc
  - mapped on < 100pc scales</p>
  - not ideal for large scale mosaics

- High-z galaxies (e.g. CR7 @ z=6.6)
  - The IFU FoV covers regions of 5-15 kpc
  - mapped on ~kpc scales
  - entire galaxy in one IFU pointing

SEYFERT 1 + STARBURST



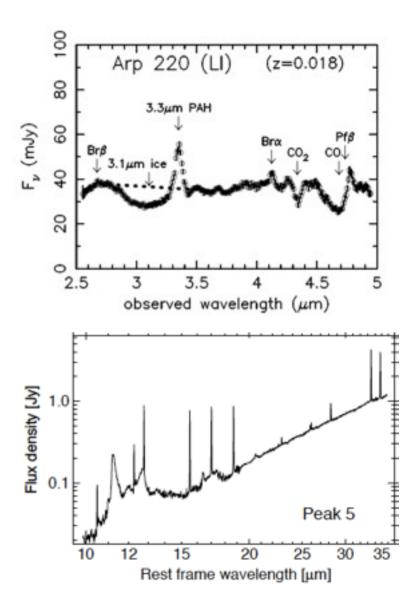




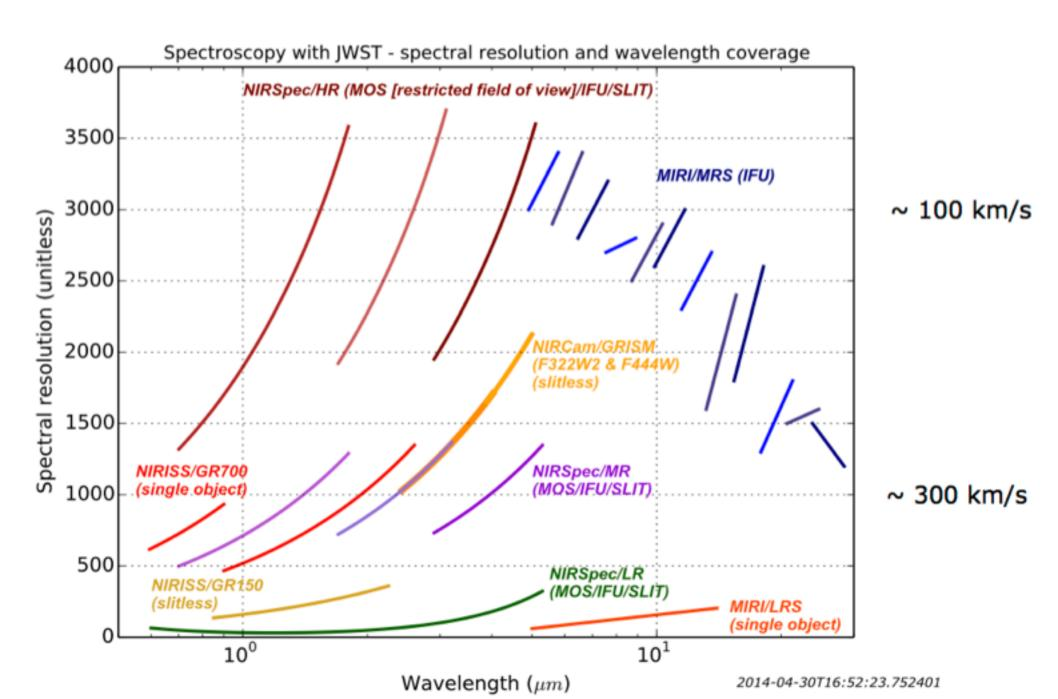
#### Science Capabilities: Exposure times

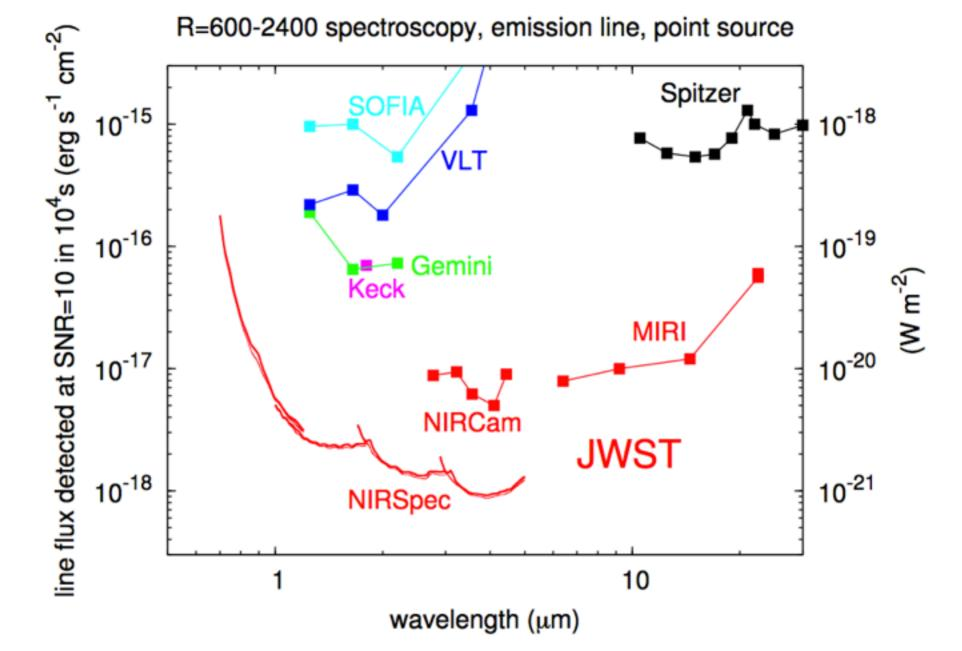
- NIRSpec (e.g. Arp 220)
  - Emission lines fluxes in the nuclear region
    - Bry, H<sub>2</sub>, Pay, ~  $10^{-15}$  erg/s/cm/arcsec<sup>2</sup>
    - Brα (4.3 10<sup>-14</sup>), Brβ (2.5 10<sup>-14</sup>)
  - Continuum ~ 2-5 mJy/arcsec<sup>2</sup> at 2µm
  - In 15 minutes of integration time (R2700):
    - Lines: S/N ~ 10-60 (per spaxel)
    - Cont: S/N ~ 4-10 (per spaxel, per sp. pixel)
- MIRI (e.g. The Antennae)
  - Emission lines fluxes  $\sim 10^{-13}$  to  $\sim 10^{-14}$  erg/s/cm<sup>2</sup>
  - $\Sigma_{line}$  ~10^{-13} to ~10^{-15} erg/s/cm^2/arcsec^2
  - Continuum ~ 1 mJy 100 mJy/arcsec<sup>2</sup>
  - In 15 minutes of integration:
    - Lines & cont: S/N > 10 per sp. pixel (0.2"-0.3")

Disclaimer: Refer to STScI ETC for Updated sensitivities



#### JWST Spectroscopic capabilities: spectral resolution



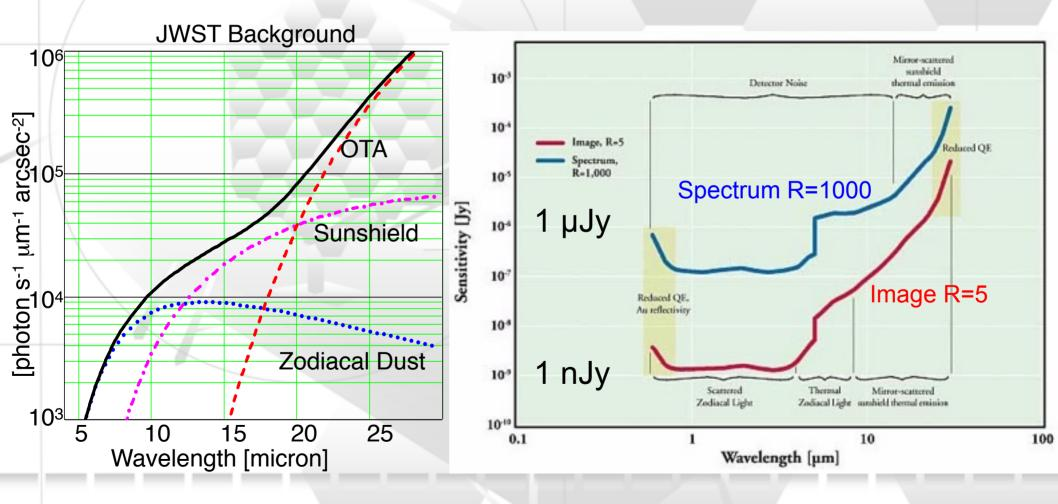


- High sensitivity (point source, 10sigma, 10 ksec):
  - x100 more sensitive than previous instruments @ similar wavelengths
  - NIRSpec (>1μm): Lines ~ 8.Ε-19 to 5.Ε-18 erg/s/cm<sup>-2</sup> / cont.(R=100): 0.1-0.4 μJy
  - MIRI: Lines: ~8.E-18 to 6.E-17 erg/s/cm<sup>-2</sup> continuum: 0.04 10 mJy

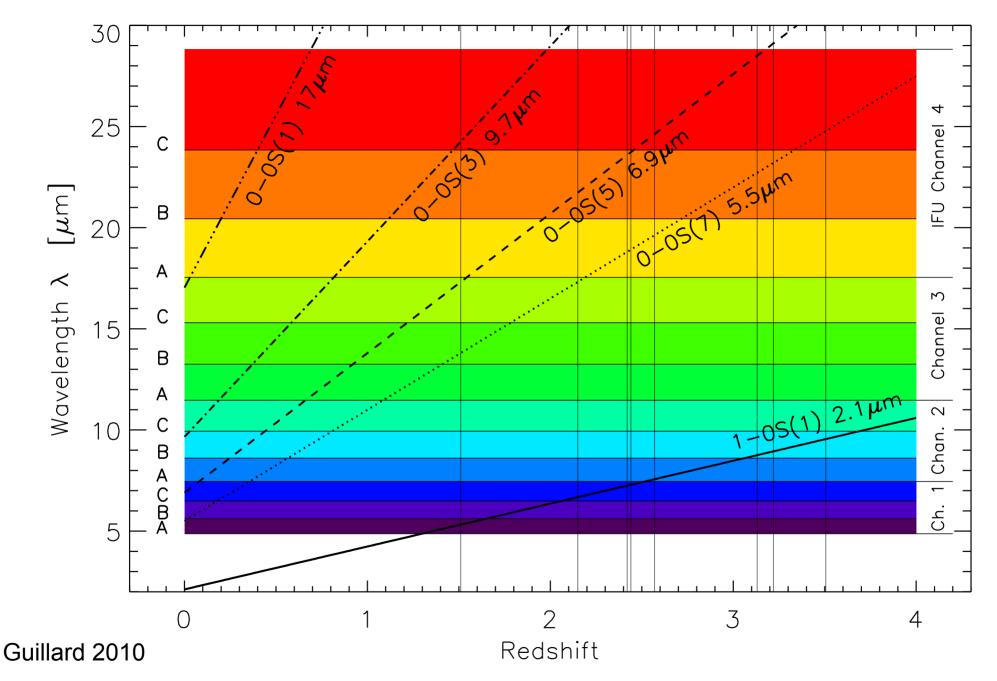


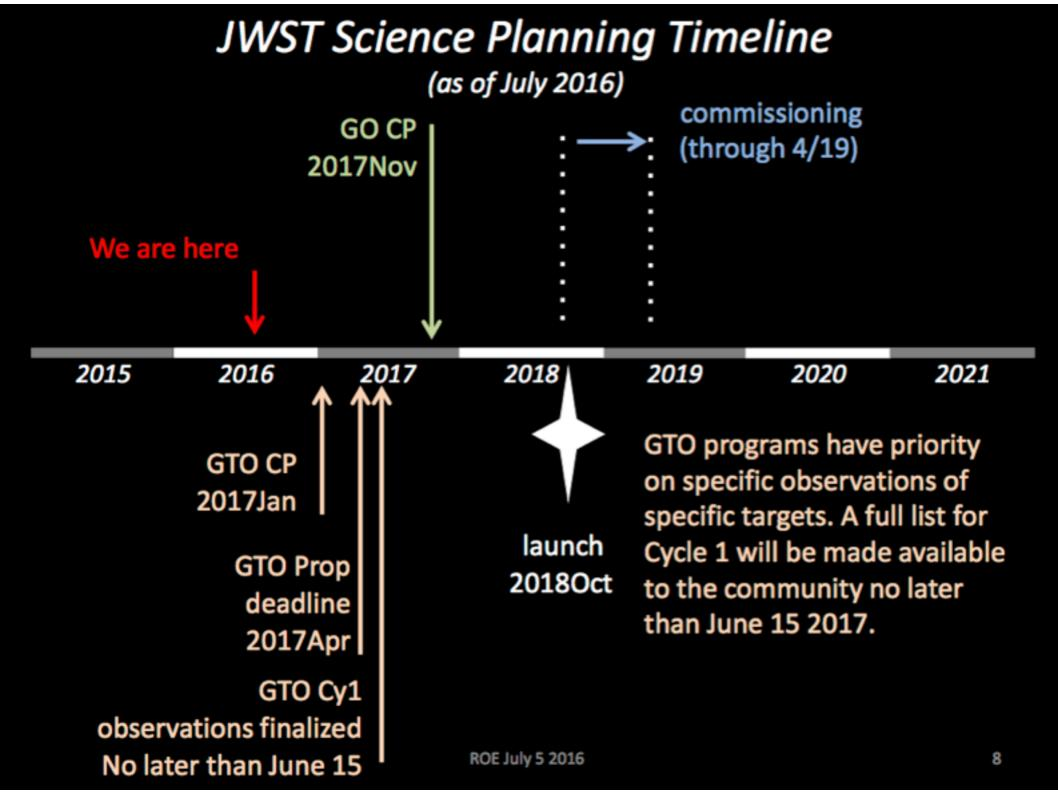
# **JWST Limiting Sensitivities**

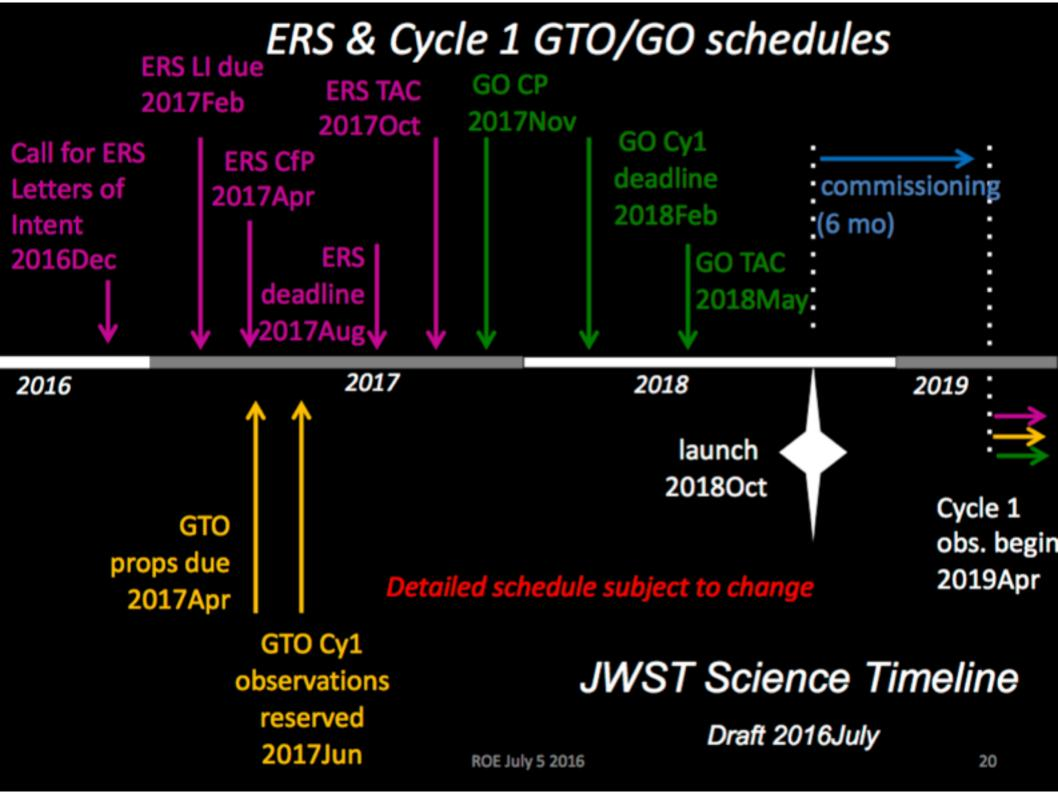
- Sensitivity is limited by background radiation from the sky and telescope.
- The limiting flux (10 σ) shown is for a point source at the North Ecliptic Pole (minimum background) in a 10,000 second exposure.



#### Redshifted H<sub>2</sub> lines with MIRI








#### Parallel mode observations with JWST: definitions

#### **Coordinated Parallels**


- All observations contribute to a single, coherent science program Fully achieving the science goals outlined in the proposal requires observations with all instruments specified in the proposal
- Observations are submitted as a single proposal APT templates will be developed for JWST
- Coordinated parallels are common with HST

e.g. ACS+WFC3 for multi-wavelength imaging



#### Pure Parallels

- Pure parallel observations constitute stand-alone science programs that are crafted to take advantage of scheduling opportunities offered by unrelated, independent prime science programs Pure parallels increases the science return by
  - adding new science
  - Observing parameters are set based on the scheduling requirements of the prime program; pure parallels do not influence those requirements
- Observations are submitted as a separate, stand-alone program Standard APT templates for JWST. Parallel programs are matched against suitable prime programs once those programs are fully defined



The Brightest of Reionising Galaxies (WFC3-IR direct + WFC3 Infrared Spectroscopic Parallel Survey – WFC3-IR grism)

# Parallel mode observations with JWST: implementation status

As of Oct 2016:

- All two-instrument pure-parallel combinations will be available for Cycle 1
- Instrument combinations for coordinated parallels have been prioritised by STScI, working in conjunction with the SWG. Top 5 priorities are:
  - 1. NIRCam Imaging + MIRI Imaging (\*)
  - 2. NIRCam Imaging + NIRISS WFSS (\*)
  - 3. MIRI Imaging + NIRISS WFSS (\*)
  - 4. NIRSpec MOS + NIRCam Imaging (TBD)
  - 5. NIRCam Imaging + NIRISS Imaging (\*)
- Coordinated parallel templates for at least 4 combinations (\*) and GO Pure Parallels will be available by the start of the APT GTO proposal preparations for Cycle 1. All parallel observations are limited to two instrument combinations in Cycle 1
- The remaining coordinated parallel templates (incl. 3-instrument coordinated parallels) will be implemented prior to launch and will be available in Cycle 2.

## Summary

- JWST NIRSpec and MIRI IFS (coordinated) programs extremely powerful.
  Open a qualitative new window into studies of extended sources because its unique combination of features:
  - Increased sensitivity by factors 100 wrt previous instruments
  - Wide spectral coverage from the optical (0.6 $\mu$ m) to the mid-IR (28 $\mu$ m)
  - Stable sub-arcsec angular resolution over the entire spectral range
  - Similar intermediate (R~2000-3000) spectral resolution over spectral range

... typical on-target times will be short, minutes to a few hours (for faint cosmological sources), and consequently overhead time can be not negligible.

... Therefore we should think our science and observational strategy carefully, keeping in mind the efficiency of our individual programs, and the overall productivity and science return of JWST.

## Extras

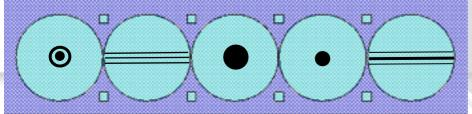


# The Near Infrared Camera

- 2 functionally identical (mirror image) modules
  - 2 channels in each module:

Short Wavelength (0.6-2.3 μm)	Long Wavelength (2.4-5.0 μm)
HgCdTe FPA Format $(2\times2) \times (2040 \times 2040)$	HgCdTe FPA Format 1 × (2040 × 2040)
0.032 arcsec/pixel	0.065 arcsec/pixel
FOV= 2.21×2.21	FOV= 2.21×2.21
arcmin <sup>2</sup>	arcmin <sup>2</sup>

- Sensitivity (10σ, R=4, 10<sup>4</sup> s):
  - 1.1 μm: 10.4 nJy
  - 2.0 μm: 12.1 nJy
  - 4.4 μm: 24.5 nJy
- Coronagraphic masks:



Short Wavelength	Long Wavelength
F070W (Filter Wheel)	F270W (Filter Wheel)
F090W	F356W
F110W	F444W
F150W	F250M
F200W	F300M
F140M	F335M
F212N (1% H <sub>2</sub> 2.12 μm)	F360M
F150W2 (WFS Filter)	F390M
F225M(A), F164N (1% Fe)(B)	F430M
F108N (1% He 1.080 μm)	F460M
F187N (1% Pα 1.875 μm)	F480M
	F405N (1% Brα 4.05 μm)
F210M (Pupil Wheel)	F325N (1% H <sub>2</sub> 3.25 μm)
F162M	F418N (1% H <sub>2</sub> 4.18 μm)
F182M	F460N (1% CO 4.6 μm)
	F470N (1% H <sub>2</sub> 4.70 μm)



# The Near Infrared Spectrograph

#### R=1000 mode

1.0 - 5.0 μm Micro-shutter array (MSA) or fixed slits Covered by three 1st-order gratings: 1.0 - 1.8 μm 1.7 - 3.0 μm

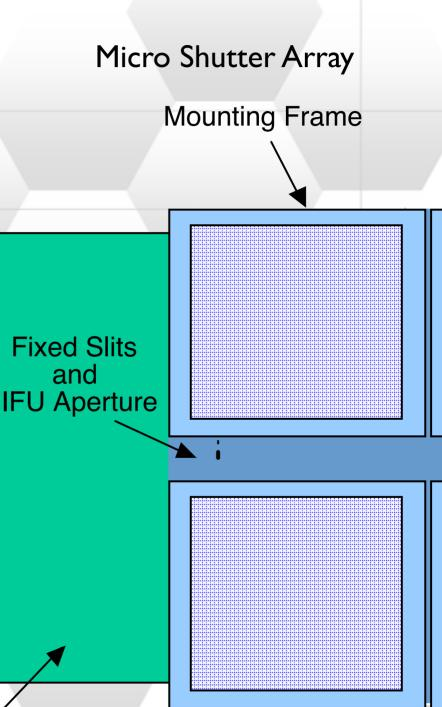
 $\begin{array}{c} 2.9-5.0\ \mu\text{m}\\ \textbf{Sensitivity}\ (10\sigma\ \text{in}\ 10^4\ \text{s}):\\ 5.2\ \times10^{-19}\ \text{erg\ cm^{-2}\ s^{-1}}\\ (\text{emission\ line}) \end{array}$ 

#### R=3000 mode

1.0 - 5.0 μm Fixed slit or integral field unit Also uses three 1<sup>st</sup>-order gratings

#### R=100 mode

0.6 - 5.0  $\mu$ m Micro-shutter array or fixed slits Covered by single dual-pass prism Sensitivity (10 $\sigma$  in 10<sup>4</sup> s): 120 nJy at 2  $\mu$ m

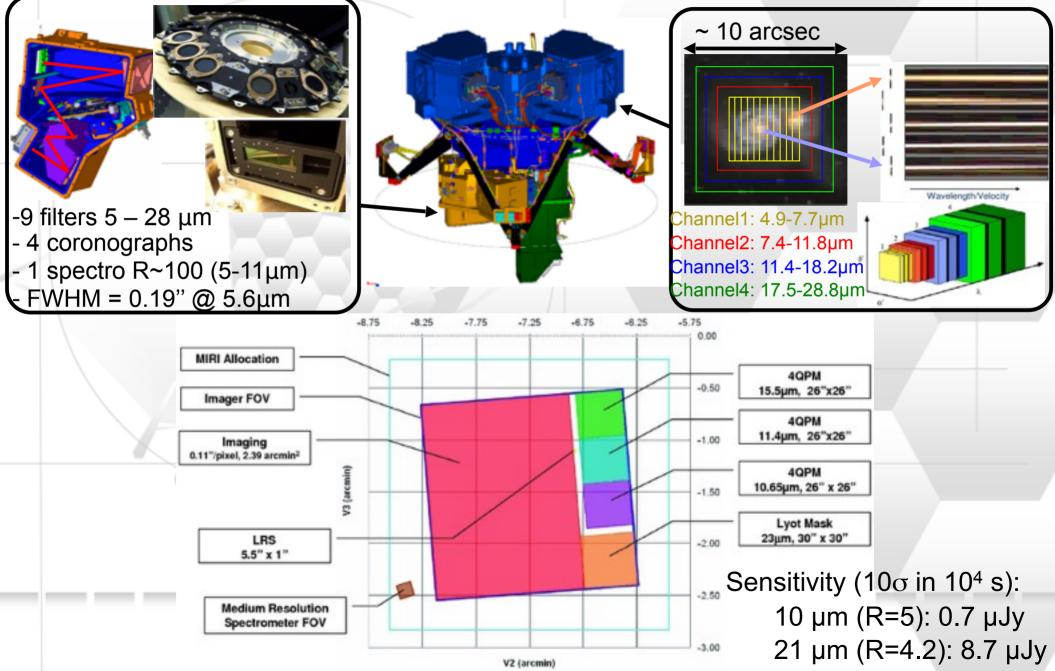




# MIRI (Mid-Infrared Instrument)

Imager

#### **IFU Spectrograph**



#### **POINTING & TARGET ACQUISITION. OVERHEADS**

- Point and Shoot strategy : possible but pointing accuracy ~ 0.3 0.4"
- A better accuracy generally needed, then Target Acquisition (TA) required
- In a coordinated proposal (one visit): 1 slew + 2 GS+TAs are required
- Overheads:
  - One large telescope slew: 1800 sec
  - 2 GS acquisition: 2 x 240 sec
  - 2 x TA: 2 x 600 sec
  - One slew between instruments (13'): ~150 sec

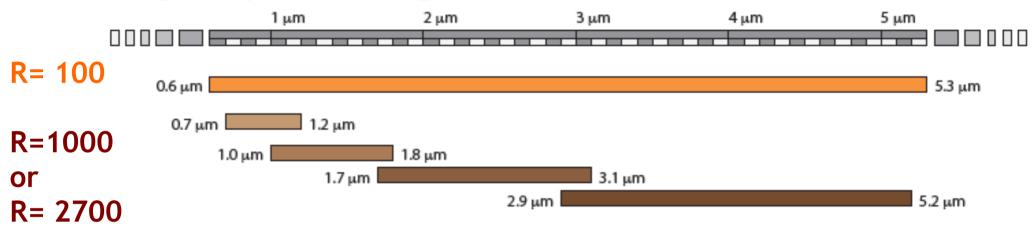
> all this: ~ 1.2h

- In a non-coordinated mode (2 visits, dif. epoch to keep orientation): 2 slews
- Overheads: coordinated proposal + 32 minutes in addition

#### **SPECTRAL COVERAGE & RESOLUTION**

NIRSpec 0.7 to 5 µm in four contiguous spectral settings (R~1000-3000)

JWST/NIRSpec - spectral configurations



MIRI 5 to 28.8 µm in three settings with four non-contiguous spectral range JWST/MIRI – spectral configurations

